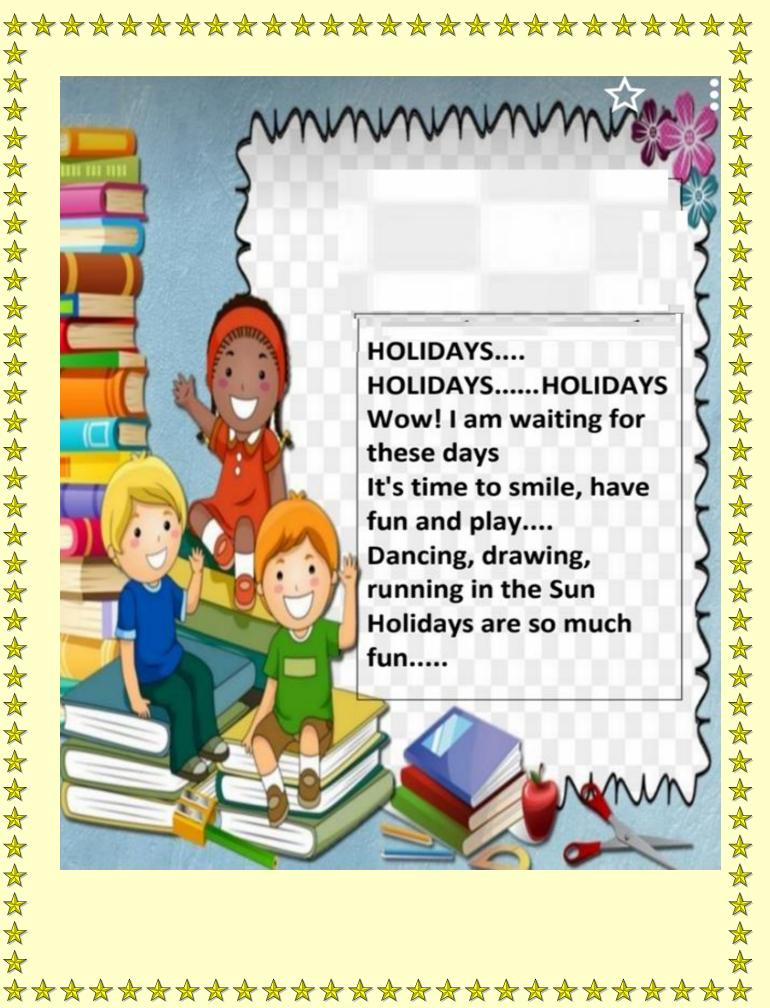


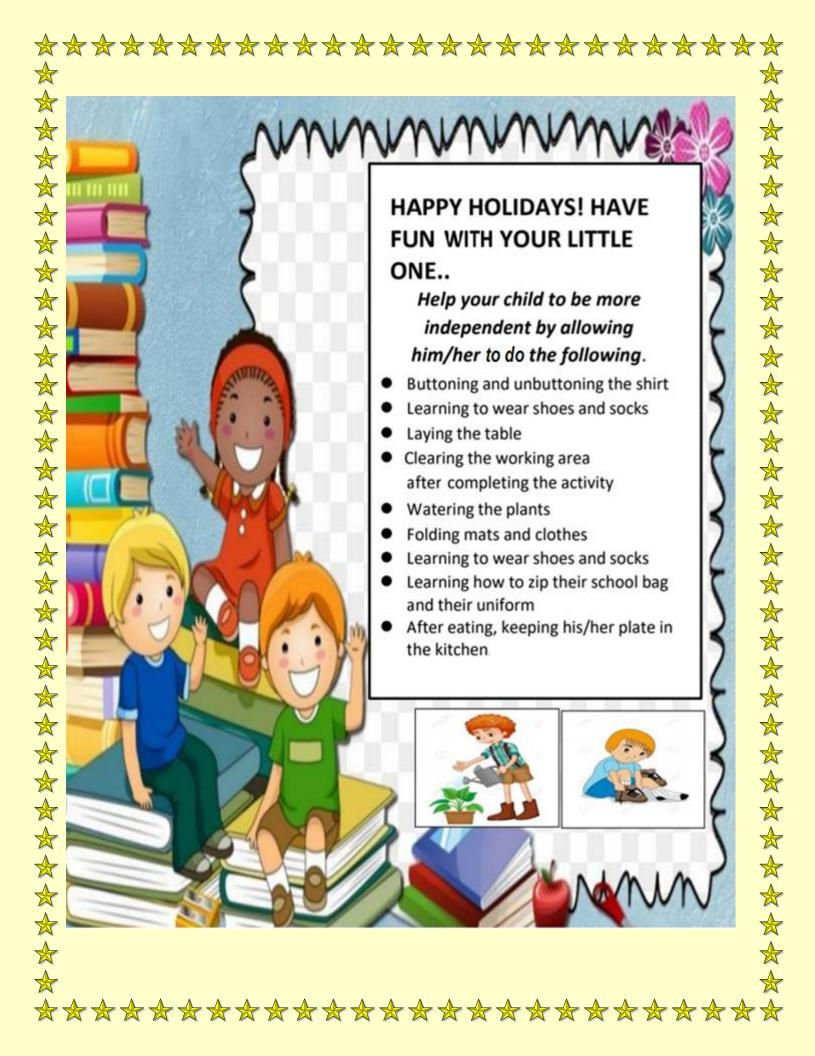
GURU NANAK PUBLIC SCHOOL SARABHA NAGAR, LUDHIANA

SUMMER BREAK ASSIGNMENT

CLASS - II







The MORE you READ
The more THINGS you will KNOW
The MORE you LEARN
The more PLACES you'll GO!
- Dr. Seuss

STEPS involved

*

*

*

*

*

*

 \bigstar

*

*

*

 \Rightarrow

 \bigstar

*

 \bigstar

 \bigstar

 \bigstar

*

*

*

 \bigstar

 \bigstar

 \bigstar

*

*

*

*

*


*

*

*

*

- 1. Select an interesting short story from any story book.
- 2. Read it twice in front of the mirror.
- 3. Get ready for recording.
- 4. Ask someone to record your reading.
- 5. Record the reading for 60 seconds only.
- 6. Be loud, clear and careful about expression and pauses.
- 7. Share the video of your recording with your class teacher on her personal number.



Write 10 pages of Cursive Writing in four - line thin notebook. It should be done in Paragraph Form.

Prepare yourself for English Recitation Competition to be conducted in the month of July. \bigstar

 \bigstar

Kindly note the following:

*

 \bigstar

*

☆

*

 \bigstar

 \bigstar

 \bigstar

☆

 \Rightarrow

*

 \bigstar

☆

☆

*

*

 \bigstar

*

 \bigstar

*

*

 \bigstar

- 1) Screening for the same will be done after vacation. Best entries will be selected for the competition.
- 2) The poem should not be from the syllabus.
- 3) Time Limit: 1 2 minutes.
- 4) Holidays Homework to be submitted on the first day of school after summer vacation to the class incharge and subject teachers respectively.
- 5) It should be neat and presentable as it will be evaluated.
- 6) It should be sent in a proper folder or clear bag with name, class and roll number mentioned on it.

Let me introduce myself

☆

*

 \Rightarrow

 \Rightarrow

*

 \Rightarrow

*

*

This is how I look

 \Rightarrow

*

 \bigstar

 \bigstar

*

(Photograph of self)

Hi! My name is	
I amy	ears old.
My birthday is on	
I am from	(country).
I live in	(city).
I am a student of	(school).
There are	members in our family.
My father is a/an	
My mother is a/an	A STATE OF THE STATE OF THE STATE OF
My favourite subject is	
My favourite sport is	
I want to become a	
My hobbies are	
My favourite food is	
My favourite place is	



 \bigstar

*

*

*

*

 \bigstar

 \bigstar

*

 \bigstar

*

*

*

*

 \bigstar

 \bigstar

*

*

*

*

*

*

*

*

*

*

*

*

 \bigstar

 \bigstar

 \bigstar

 \bigstar

*

 \Rightarrow

*

*

会会会会会会会会会会

*

*

*

*

 \bigstar

*

*

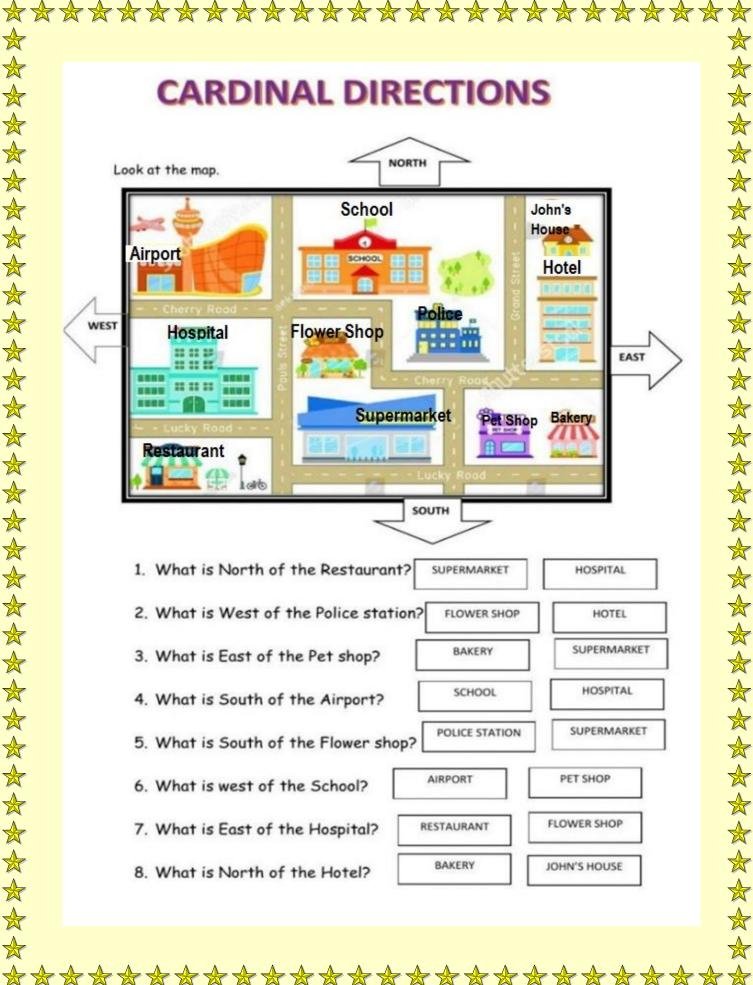
*

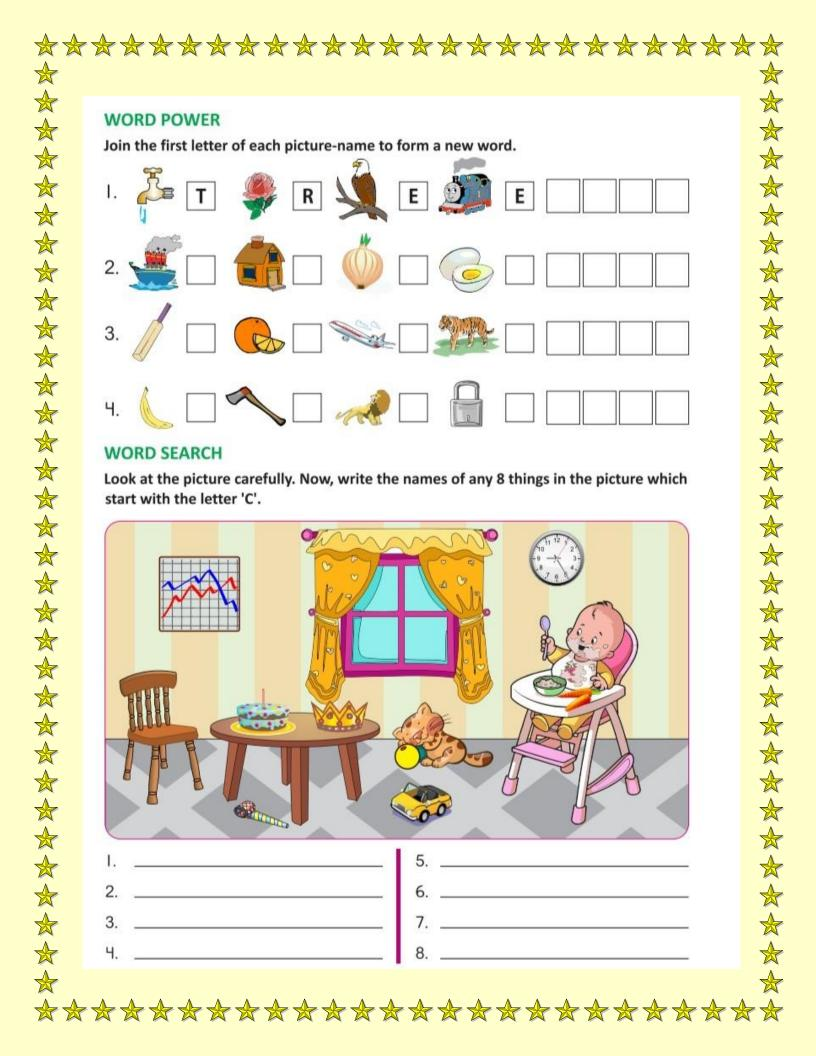
*

*

 \Rightarrow

*





3. LANGUAGE - IDENTIFYING AND CLASSIFYING NOUNS AND VERBS

*

 \Rightarrow

*

会会会会会会会会会会会会

 \bigstar

★

*

*

 \bigstar

*

*

Find your way through the maze by colouring all of the naming words (nouns) green. Colour all of the action words (verbs) yellow. Colour all of the other words orange.

*

 \bigstar

*

*

*

*

 \bigstar

 \bigstar

 \Rightarrow

 \bigstar

 \bigstar

*

*

 \bigstar

 \bigstar

 \Rightarrow

 \Rightarrow

*

*

*

*

 \Rightarrow

*

*

 \bigstar

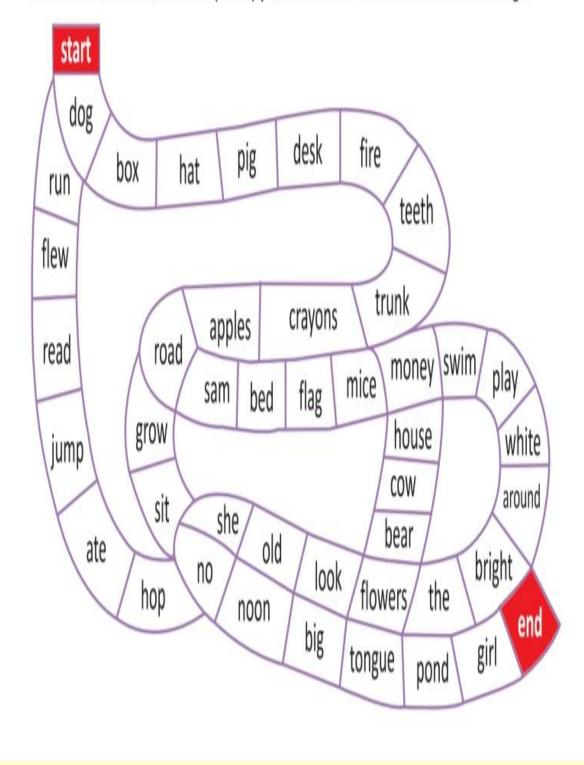
*

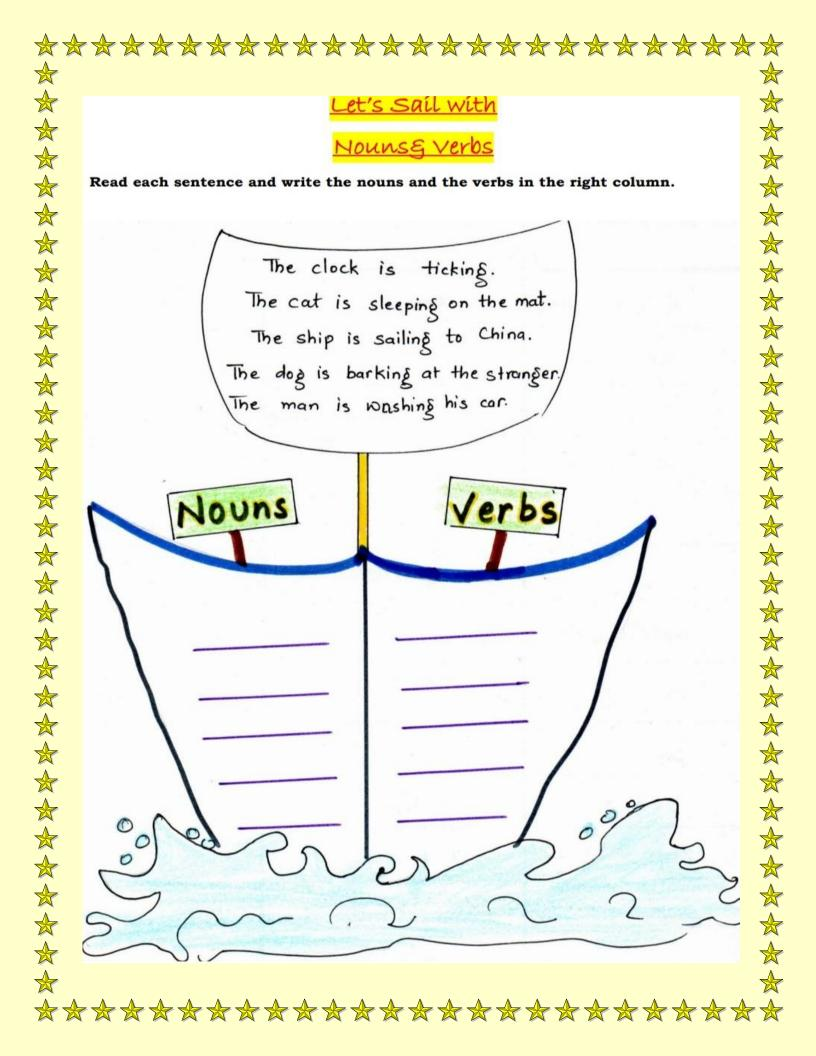
*

*

*

 \bigstar





**** * \bigstar \bigstar * * * Look at each problem and fill Solve the following problems. * in the missing signs. (+,- & x) * * 4 x 5 = 8 = 24* * 7 + 9 = 7 = 2013 * * 10 3 = 75 x 3 = \bigstar \bigstar 9 = 45* 18 - 9 = * 6 = 24 \bigstar 7-7= \bigstar 32 10 = 42* 15 + 6 = \bigstar * 15 5 = 10 \bigstar 6 x 3 = 7 5 = 35 \bigstar * 5 + 9 = 12 4 = 16 \bigstar \bigstar 12 - 8 = 10 = 3040 \bigstar \bigstar 6 = 56 50 4 x 4 = * \bigstar \bigstar * *****

 \bigstar

*

 \bigstar

 \bigstar

*

 \bigstar

 \Rightarrow

 \Rightarrow

 \bigstar

 \Rightarrow

*

 \bigstar

*

*

 \bigstar

 \bigstar

 \bigstar

*

 \Rightarrow

*

 \bigstar

 \bigstar

*

*

*

*

*

*

*

*

*

 \bigstar

*

let's create some happy memories!!

Make 'Nimbu Pani' (lemonade) for your family.
 Don't forget to click pictures. Paste them on scrapbook and write the ingredients and the recipe.

 Prepare a tasty and healthy 'Fruit Chaat' with the help of a family member.

 \bigstar

 \Rightarrow

 \bigstar

 \Rightarrow

 \bigstar

 \bigstar

*

· Water the plants around your house.





 \Rightarrow

 \bigstar

*

*

 \bigstar

*

 \bigstar

 \Rightarrow

*

 \bigstar

*

*

*

*

*

*

*

*

*

*

*

lobbies My hobby is:	
started this hobby because	I enjoy this hobby because
I share this hobby with	Things I have learned from this hobby are
others might enjoy this hobby because	The next thing I plan to do in this hobby is

*

 \bigstar

*

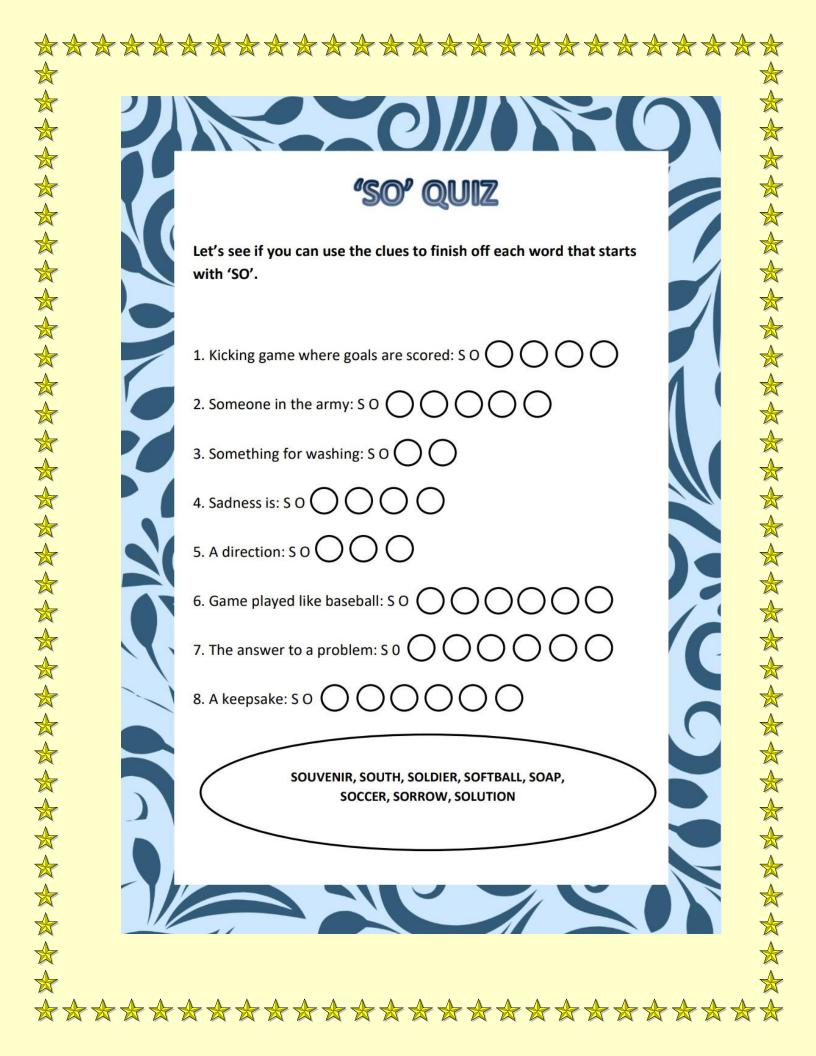
 \Rightarrow

*

*

*

Write the various ways to save water on the chart. Paste pictures too. (Refer Pgs - 144, 145 of book)





Art Integrated Activity

Paste the pictures of Sun Temple (Konark) and Gurudwara Sri Thanda Burj. Write five lines on each of these.

PUNJABI

- 1. ਪੰਜਾਬੀ ਹੁਨਰ ਪ੍ਰਵੇਸ਼ਕਾ ਅਭਿਆਸ ਵਿੱਚ ਸਫ਼ਾ 20 ਤੋਂ 25 (ਮਾਤਰਾ ਬਿਹਾਰੀ) ਅਤੇ ਸਫ਼ਾ 32 ਤੋਂ 37(ਮਾਤਰਾ ਦਲੈਂਕੜ) ਤੱਕ ਸੰਦਰ ਲਿਖਾਈ ਕਰੋ।
- 2. ਕੋਈ ਇੱਕ ਪੰਜਾਬੀ ਕਵਿਤਾ ਯਾਦ ਕਰੋ।

*

 \bigstar

*

*

*

 \bigstar

*

*

*

(Poem should not be from the syllabus itself.)


DIVINITY

Learn Sixth Pauri of Japji Sahib Ji

HINDI

1.स्वर अ - ऐ का प्रतिदिन मौखिक अभ्यास करें।

2. रंगीन कागज के ट्कड़े से नीचे दिए तितली के चित्र को सजाएँ और 'तितली' कविता याद करें।





Subject – Computer Education

*

*

 \bigstar

 \Rightarrow

*

 \Rightarrow

1. Label the following parts of computer.

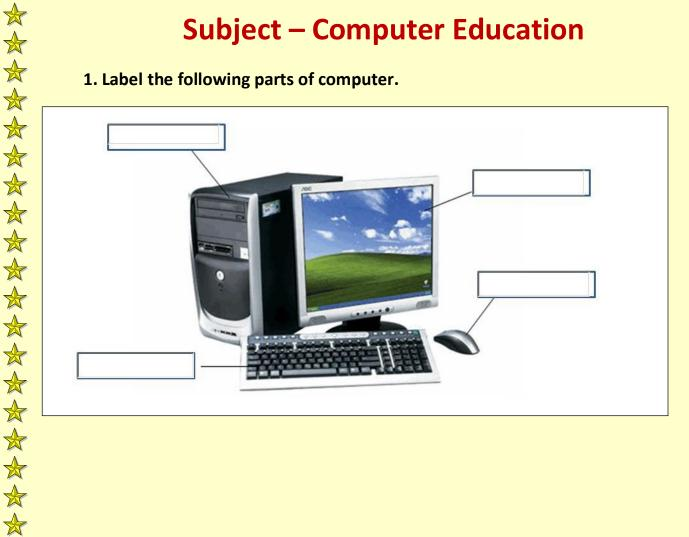
*

 \bigstar

*

*

 \bigstar



2. Paste the pictures of the different places where computers are used on an A4 chart and also write the names of those places.

MUSIC

MUSIC

 \bigstar

 \bigstar

Music is the food for the soul let's feed our souls

- Singing practice of Alankaars and Gurbani Shabads done in music classes.
 - Prepare any one Punjabi song:-Singer - Gurdas Mann, Manmohan Varis, Amrinder Gill and Satinder Sartaj, Surinder Kaur, Parkash Kaur and Ranjeet Kaur.
 - Prepare one decent Bollywood song sung by these artists-Mohamad Rafi, Mukesh, Kishore Kumar, Lata Mangeshkar, Asha Bhosle, Neha Kakkar and Arijit Singh.
 - 3. Practice of National Anthem.

DANCE

Let's Dance

Prepare dance on any Bollywood dance number.

Prepare any Punjabi folk dance.



